

ROCKAWAY BOARDWALK

Construction Meeting March 19, 2014



Introduction

Community Input



Meeting	Date
September 17, 2013	CB14 Parks Committee Presentation: Background and Constraints
September 23/24/25, 2013	Neighborhood Listening Sessions: Access, Surface, Recreation and Boardwalk Design
October 8, 2013	Full CB14 Meeting: Update and General Design Principles
October 23, 2013	Community Listening Session: Access, Surface and Amenities
November 6, 2013	Conceptual Plan Workshop: Recreation, Access, Natural Resources and Resiliency
November 18, 2013	CB14 Parks Committee Presentation: Preliminary Architectural Concepts
November 25, 2013	Conceptual Plan Workshop: Recreation, Access, Natural Resources and Resiliency
December 5, 2013	Conceptual Plan Workshop: Opportunity Sites
December 17, 2013	Full CB14 Meeting: Engineering and Pile Update and Phasing Overview
January 14, 2014	CB14 Meeting: Design Presentation and Construction Management Overview
February 6, 2014	Conceptual Plan Public Meeting
February 13, 2014	Employment Opportunities Outreach Meeting #1
February 27, 2014	Phase 3 Design Meeting with Local Stakeholders
March 5, 2014	Employment Opportunities Outreach Meeting #2
March 19, 2014	Construction Logistics Meeting #1
March 24, 2014	CB14 Parks Committee Presentation: Conceptual Plan
March 26, 2014	Employment Opportunities Outreach Meeting #3





- Construction Logistics
- Construction Logistics Q+A
- Phase 1 and 2 Access Review

ROCKAWAY BOARDWALK



PROJECT INFORMATIONAL SESSION Phases 1 and 2 Construction Logistics March 19, 2014

Construction Phases



<u>Phase</u>: Phase 1 (**B86-B97**): Phase 2 (**B97-B107**):

<u>Start</u>: April 2014 June 2014 <u>Completion</u>: Memorial Day 2015 July 4, 2015

Phase 1 and Phase 2 Coordination Items

- All work contained within fully enclosed work areas.
- All work areas surrounded by an 8'-0" high chain link fence.
- Existing beach access locations at B86, B90, B92, B94, B96, B101, B103, and B106 will be maintained.
- When required to safeguard the public, a single beach access point will be closed to allow the work to progress.

Phase 1 and Phase 2 Coordination Items

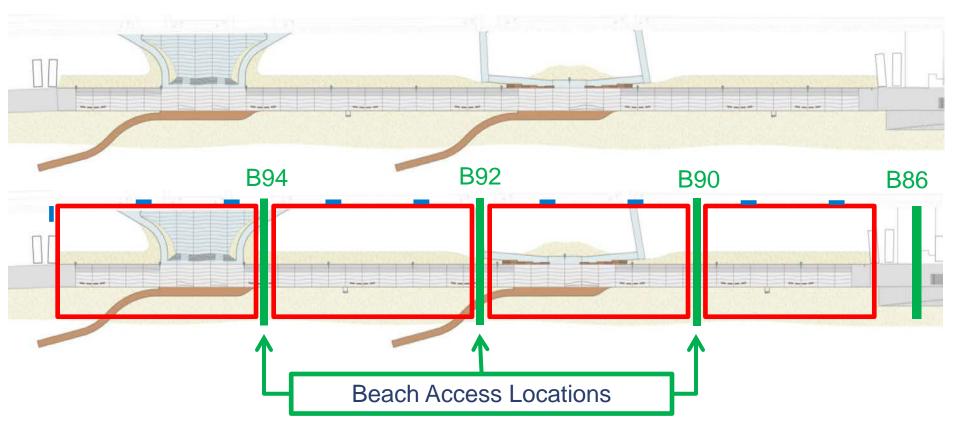
- All construction materials, equipment, worker parking, and delivery trucks will be contained within the fenced work areas.
- Flagmen to be utilized when construction equipment and deliveries are crossing the pedestrian path adjacent to Shore Front Parkway.
- Work Hours will be Monday Friday, 7:00a.m. 4:00p.m.; Saturday makeup days in case of inclement weather.

Phase 1 and Phase 2 Coordination Items

- Sound and Vibration Monitoring.
- Watchmen Service for work areas.
- Skanska Offices:
 - Storefront
 - Site Trailers
- NYCEDC Primary Contact:

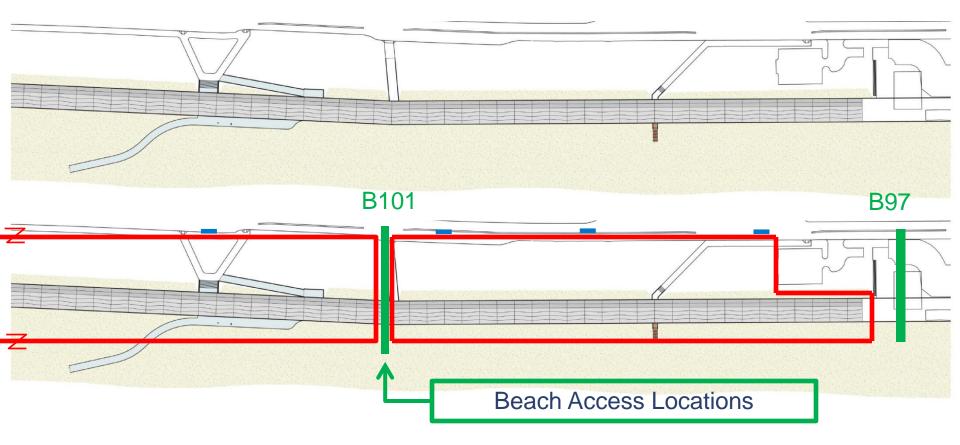
Keith Dumanski Email: kdumanski@nycedc.com Phone: 212-312-3819

Phase 1: B86-B97



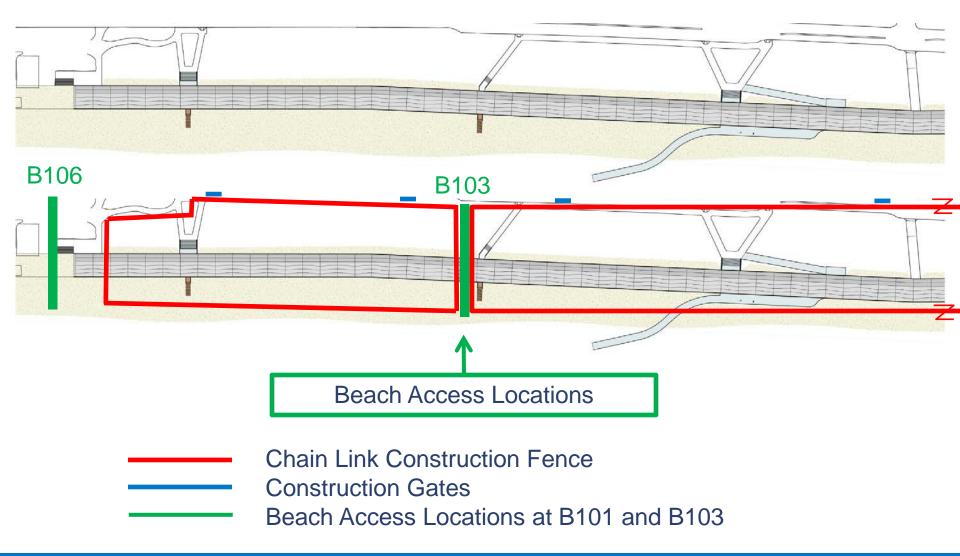
- Chain Link Construction Fence
- **Construction Gates**
 - Beach Access Locations at B90, B92 and B94

Phase 2: B97-B107

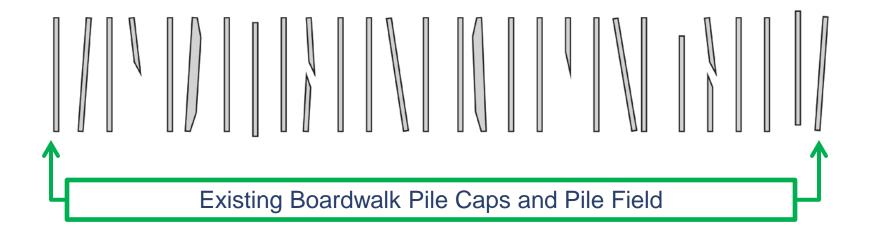


- Chain Link Construction Fence
- Construction Gates
 - Beach Access Locations at B101 and B103

Phase 2: B97-B107



Existing Conditions



REMOVALS:

- 1. Remove Concrete Pile Caps
- 2. Remove Concrete Piles

Removals Work




Excavator




Excavator with Shear



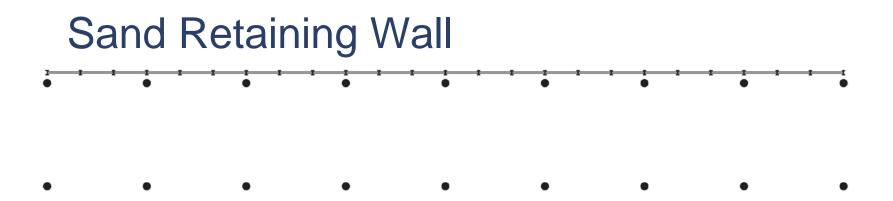
Excavator with Hammer



Waterjetting



- 1. Steel Pipe Piles for Boardwalk
- 2. Steel H Piles for Sand Retaining Wall



1. Precast Concrete Sand Retaining Wall

Pile Driving Work



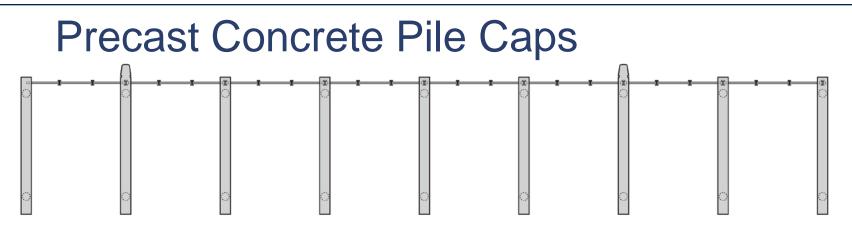
Vibratory Hammer



Impact Hammer

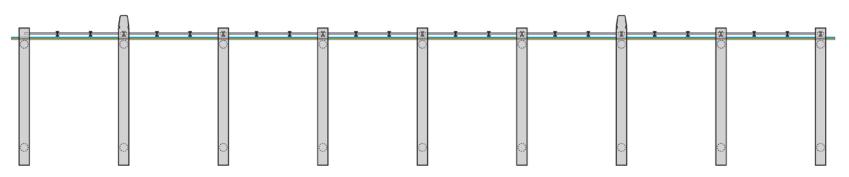


Impact Hammer



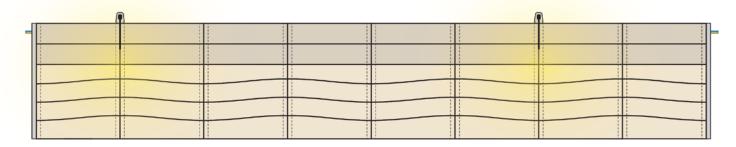
1. Precast Concrete Pile Caps

Utilities



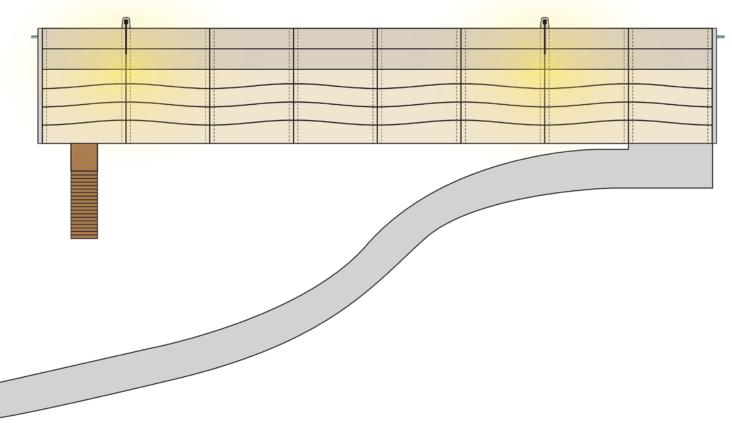
- 1. Sand Fill
- 2. Plumbing Pipe and Electrical Conduits

Precast Concrete Planks



- 1. Precast Concrete Planks
- 2. Light Poles
- 3. Railings
- 4. Site Furnishings

Boardwalk Access



- 1. Access Stairs and Ramps
- 2. Site Work

Question and Answer Session

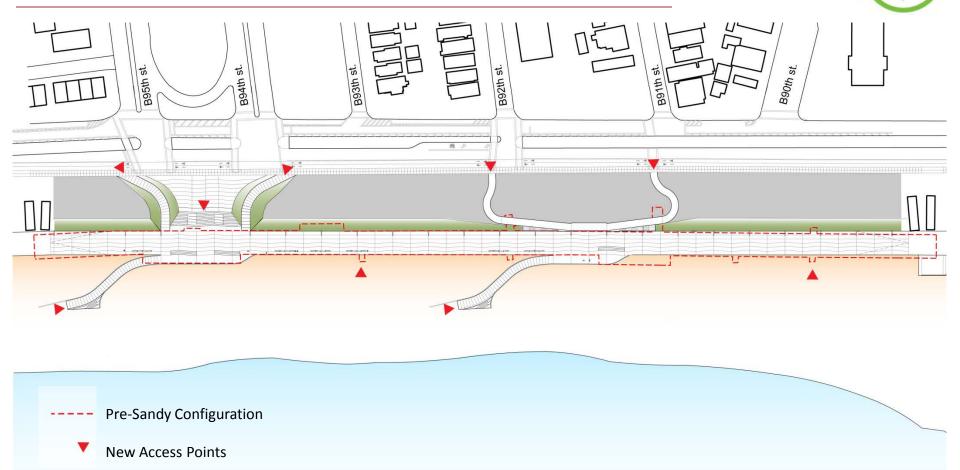




• Pre/Post Sandy Access Locations

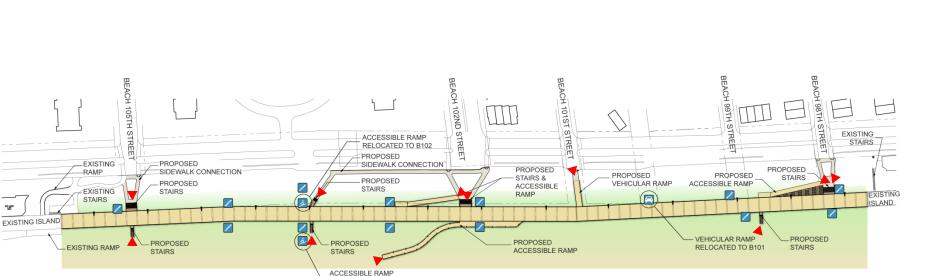
Access (Pre/Post Sandy) Phase 1





Access (Pre/Post Sandy) Phase 2





RELOCATED TO B102

LEGEND

-16-

1 PRE-SANDY STAIR \$ PRE-SANDY ACCESSABLE RAMP \rightarrow PRE-SANDY VEHICULAR RAMP

RIGHT OF WAY

SCALE: N.T.S.

Wrap Up



Questions?

E